Muzinich Flexible U.S. High Yield Income Fund* Muzinich & Co



Supra Institutional Ticker: MZHSX Institutional: MZHIX April 30, 2024

Fund Objective

Seeks to provide a high level of income on a risk-adjusted basis over a full market cycle.

10.4%

Fund Description

Targets a diverse portfolio, primarily in high yield (sub investment grade) credit instruments, bonds, with a flexible portfolio duration. It seeks to generate value through Muzinich's bottom up investment process which emphasizes internal credit research conducted by an experienced investment team. The portfolio will primarily consist of BB/B and opportunistic use of CCC rated high yield bonds and loans issued by companies that have attractive risk/reward characteristics.

Fund Information

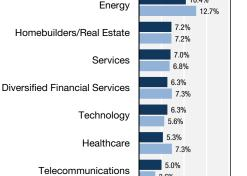
Inception Date: March 31, 2016 Supra Institutional Ticker: MZHSX Institutional Ticker: MZHIX Dividend Payment: Monthly

Cable/Satellite TV

Building Materials

Super Retail

Top 10 Sectors



4.4%


■ M7HSX

5% 10% 15% 20%

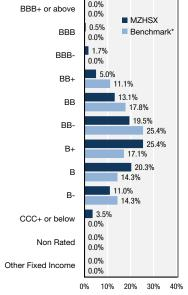
2.7%

3.1%

0%



Credit Breakdown¹



Morningstar Medalist Rating as of 04/30/24: Supra Institutional Class (MZHSX)



Class S

Overall Morningstar Rating™ out of 606 Multisector Bond funds, as of 04/30/2024.

Morningstar measures risk-adjusted returns. The overall rating is weighted average based on the Fund's 3-, and 5-year's star rating. The overall ratings are determined monthly and are subject to change.

Portfolio Characteristics

Number of Issuers/Issues	226/294
30-Day SEC Yield subsidized	7.47%
30-Day SEC Yield unsubsidized	6.90%
Gross Expense (MZHSX)	1.27%
Net Expense** (MZHSX)	0.58%
Yield to Maturity	7.63%
Yield to Worst	7.54%
Duration to Worst	2.45 years
% of Top 10 Issuers	12.12%
Total Fund Net Assets	\$47.3 million

ICE BofA 1-5 Year BB-B US Cash Pay High Yield Constrained Index

The fund itself has not been rated by an independent rating agency. Credit quality ratings exclude cash and derivatives, if held, and are based on the underlying securities of the fund. Credit quality ratings may differ materially from the ratings outlined in accordance with the fund's Prospectus for official fund guideline calculations. Credit quality ratings reflect the first publicly-available rating from surveying, in order, Moody's, Standard & Poor's, and Fitch, converted to the equivalent Moody's major rating category. If none of these agencies rate an asset "Non-Rated" is assigned. Non-Rated securities do not necessarily indicate low quality. "Other Fixed Income" includes pooled investment vehicles such as fixed-income closed-end funds, exchange traded funds, where relevant. "Not-Rated" and "Other Fixed Income" represents assets that have not been rated by a Nationally Recognized Rating Agency. Benchmark/index reflects its own methodology for the characteristics shown and may not be consistent with Muzinich's methodology.

Net Performance as of March 31, 2024 as of April 30, 2024

	1 Month	Year to Date	1 Year	3 Year	5 Year	Since Inception	1 Year	5 Year	Since Inception
Muzinich Flexible U.S. High Yield Income Fund - Supra Inst.	-0.34%	1.59%	7.46%	0.41%	2.94%	4.23%	8.90%	3.29%	4.32%
ICE BofA 1-5 Yr BB-B US Cash Pay High Yield Constrained ¹	-0.54%	0.83%	-	-	-	-	-	-	-
ICE BofA US High Yield BB-B rated Constrained	-0.91%	0.39%	8.25%	1.44%	3.55%	4.20%	10.19%	4.00%	5.40%

All return figures over one year are annualized. The Muzinich Flexible U.S. High Yield Income Fund's inception date is 3/31/16.

The funds official benchmark changed from the ICE BofA BB-B US Cash Pay High Yield Constrained Index (JUC4) to the ICE BofA 1-5 Year BB-B US Cash Pay High Yield Constrained Index (JVC4) effective October 1, 2023.

*Maximum net expense: Muzinich & Co., Inc. (the "Advisor"), has contractually agreed to waive its fees and/or reimburse certain expenses through April 30, 2024. Performance data quoted represents past performance and does not guarantee future results. Investment returns and principal value will fluctuate, and when sold, may be worth more or less than their original cost. Current performance of the Fund may be lower or higher than the performance quoted. Fund performance to the most recent month-end can be obtained by calling 1-855-Muzinich (689-4642) and pressing "0" to speak to a customer service representative. The fund imposes a 1.00% redemption fee on shares held for less than 90 days. Performance data does not reflect the redemption fee. If reflected, total returns would be reduced. Net returns are net of fees, expenses and fee waivers and/or expense information. Other share classes may have different fee schedules. Net expenses can range between 0.64% - 0.99% not including any front end sales charge or redemption fees that may be incurred, which will impact net returns. Refer to the fund's prospectus for specific fee expense information. Returns assume a reinvestment of income. However the fund's performance may not be representative of all investor's experience as investors may elect to receive cash distributions of all, or a portion of, realized current income. The ICE BofA 1-5 Year BB-B Cash Pay High Yield Index (JVC4) is a subset of the ICE BofA US Cash Pay High Yield Index (JUC4) including all securities with a remaining term to final maturity less than 5 years and rated BB1 through B3, inclusive. The ICE BofA BB-B US Cash Pay High Yield Constrained Index (JUC4) contains all securities in the ICE BofA US Cash Pay High Yield Index rated BB1 through B3, based on an average of Moody's, S&P and Fitch, but caps issuer exposure at 2%. You cannot invest directly in an index.

* Prior to October 1, 2023, the Fund was named Muzinich US High Yield Credit Fund. Prior to April 30, 2021, the Fund was named Muzinich U.S. High Yield Corporate Bond Fund.

Muzinich Flexible U.S. High Yield Income Fund*



Supra Institutional Ticker: MZHSX Institutional: MZHIX April 30, 2024

Duration Breakdown %		Asset Allocation %				
Duration to Worst		Governments / T- Bills	0.0%			
< 1	34.4%	IG Bonds	0.3%			
>1 & <=3	22.6%	HY Bonds	68.9%			
>3 & <= 5	32.5%	Senior Loans	30.6%			
>5 & <= 7	10.2%	Pooled Investments/Equity	0.0%			
>7 & <=10	0.4%	Cash	0.2%			
>10	0.0%	Total	100.0%			
No Duration	0.0%	Equity includes holdings in ETFs. Muzinich classifies ETFs, which are held for liquidity purposes, as equity when determining asset allocation.				

Fund Management

New York University

Bryan Petermann - Portfolio Manager 35 years of corporate credit experience B.S. from the University of California, Los Angeles, Phi Beta Kappa scholar M.B.A. from the University of California, Berkeley

Kevin Ziets - Portfolio Manager

24 years of corporate credit experience B.A. from Northwestern University M.B.A. from Leonard N. Stern School of Business at

Sam McGairl - Portfolio Manager 23 years of corporate credit experience BA Hons from the University of Newcastle-Upon-Tyne, UK

Important Disclosure

©2024 Morningstar, Inc. All Rights Reserved. The information contained herein: (1) is proprietary to Morningstar; (2) may not be copied or distributed; and (3) is not warranted to be accurate, complete or timely. Neither Morningstar nor its content providers are responsible for any damages or losses arising from any use of this information.

©2024 Morningstar, Inc. All Rights Reserved. The information contained herein: (1) is proprietary to Morningstar; (2) may not be copied or distributed; and (3) sof this information.

The work of this information in the first proprietable or the content providers are responsible for any damages or losses arising from any use of this information. The content providers are responsible for any damages or losses arising from any use of this information. The content providers are responsible for any damages or losses arising from any use of the content providers are responsible for any damages or losses arising from a considered a single population for comparative purposes. It is calculated based on a Morningstar Risk Adjusted Return measure that accounts for variation in a managed product should be product as the considered a single population for comparative purposes. It is calculated based on a Morningstar Risk Adjusted Return measure that accounts for variation in a managed product should be derived from an every contract of the constitution of the contract of the contrac

The contents of this fact sheet and the views and opinions expressed throughout are for informational purposes only, do not constitute specific investment advice or an offer to sell any product or service and are subject to change. There is no guarantee objectives or targets will be met and nothing contained in this document may be relied upon as a guarantee, promise, assurance or a representation as to the future.

or an offer to sell any product or service and are subject to change. There is no guarantee objectives or targets will be met and nothing contained in this document may be relied upon as a guarantee, promise, assurance or a representation as to the future.

SEC Yield Subsidized is a standard calculation of yield introduced by the SEC to provide fairer comparison among funds. This yield reflects the dividends and interest earned after deducting the fund's expenses during the most recent 30-day period covered by the fund's filings with the SEC. SEC Yield Un-Subsidized represents what a fund's 30-Day SEC Yield would have been had no fee waivers or expense reimbursement been in place over the period. Negative 30-Day SEC Yield results when accrued expenses of the past 30 days exceed the income collected during the past 30 days. Duration to Worst is the duration of a bond using the bond's call date or maturity, whichever is more advantageous for the company. Cash Flow is the net amount of cash and cash equivalents moving into and ut of a business. Yield to maturity (YTM) is the rate of return anticipated on a bond if it is held until the maturity date. US Dollar equivalents. Tield to worst is the lowest potential yield that can be received on a bond without the issuer actually defaulting.

The fund invests in high yield debt instruments which tend to be less liquid than higher quality debt instruments. Diversification does not assure a profit nor protect against loss in a declining market. Mutual fund investing involves risk, Principal loss is possible. Investments in debt securities typically decrease in value when interest rates rise. This risk is usually greater for longer-term debt securities. Investment by the fund in lower-rated and non-rated securities a greater risk of loss to principal and interest than higher-rated securities. Investments in foreign securities involve greater volatility and political, economic and currency risks and differences in accounting methods. These risks are greater for emerging mar

do not anticipate engaging in either practice.

Issuers of bonds, loans and other fixed income investments ("Investments") held in the portfolio may default on their obligations or have their credit rating downgraded, possibly resulting in a temporary or permanent decrease in the value of those Investments. Investments in the portfolio may be below investment grade, meaning that they may produce a higher level of income but also carry greater risk of default than higher-rated Investments.

Must be preceded or accompanied by a prospectus.